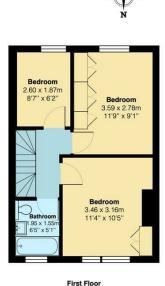
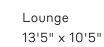
hen / Dining I 4.08 x 3.16m 13'5'' x 10'5''



Ground Floo

Total Area: 82.0 m² ... 882 ft² (excluding eaves storage) All measurements are approximate and for display purposes only.



Kitchen/Dinner 15'8" x 11'9"

Bathroom 6'10" x 4'11"

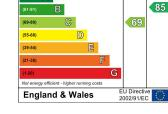
Bedroom 11'9" x 10'5"

Bedroom 8'6" x 6'2"

Bedroom 11'9" x 9'10"

Garden 35





E11, E7, E12 & E15 hello11@stowbrothers.com 0203 397 2222

E4 & N17 hello4@stowbrothers.com 0203 369 6444

E17 & E10 hello17@stowbrothers.com 0203 397 9797

E18 & IG8 hello18@stowbrothers.com 0203 369 1818

E8, E9, E5, N16, E3 & E2 hellohackney@stowbrothers.com 0208 520 3077

New Homes newhomes@stowbrothers.com 0203 325 7227

Investment & Development id@stowbrothers.com 0208 520 6220

Property Maintenance propertymanagement@stowbrothers.com 0203 325 7228

STOWBROTHERS.COM **ASTOWBROTHERS**

THE STOW **BROTHERS**



BEDFORD ROAD, LONDON £3,995 Per Calendar Month 3 Bed House - End Terrace

Features:

- Three bedroom house available for a short let
- Victorian End of terraced
- Moments to Lloyd Park
- South facing garden low maintenance garden
- Side access
- Ground floor WC & utility room (first floor family bathroom)
- Available from 18th December for 3 months

REQUEST A VIEWING 0203 397 9797

\rightarrow SALES LETTINGS NEW HOMES INVESTMENT & DEVELOPMENT



SHORT LET

A three bedroom, Victorian end-of-terrace home enviably located on the Lloyd Park border. Design & Decor throughout is warm and stylish, with plenty of vintage touches and modern kitchen and bathrooms. To the rear you have a secluded, south-facing garden surrounded by screening greenery.

As well as having Lloyd Park on your doorstep you're also just a few minute's walk from Hoe Street, Walthamstow's main thoroughfare and home to all manner of shops, amenities and a whole host of independent bars and restaurants. From SoDo Pizza Cafe to Ye Olde Rose & Crown Theatre Pub, there's something for everyone.

















REQUEST A VIEWING 0203 397 9797

IF YOU LIVED HERE...

You'll forget you're in the heart of Walthamstow. You have original stripped floor boards underfoot throughout and a beautifully rustic timber staircase. Room sizes are generous, with the kitchen/diner alone coming in at 190 square feet.

Double patio doors lead out into the rear garden - a large low maintenance tiled garden giving way to screening greenery. There's a similar green screening hedges at the front, all adding to the peace, quiet and privacy.



WHAT ELSE?

- Walthamstow Central is just over a half mile away on foot for direct, 20 minute runs to Oxford Circus and Liverpool Street.
- High speed internet and Sky TV and Hive heating system.

FOLLOW US → @STOWBROTHERS STOWBROTHERS.COM

Bedford Road is quite literally the Lloyd Park border, so you have one of Walthamstow's crown jewels just a couple of minutes walk away. Open green spaces, landscaped gardens, cafes, courts and all manner of sports clubs, activities and classes – not to mention the famous William Morris Gallery - are all on your doorstep. It's an extremely enviable location.

- The property is available for a managed short let for 3 months from 18th December.