


WELCOME TO COOKES MEADOW...













'COOKES MEADOWS IS AN EXECUTIVE DEVELOPMENT OF IMPRESSIVE 4 AND 5
BEDROOM PROPERTIES OFFERING THE HIGHEST STANDARD OF LUXURY LIVING'

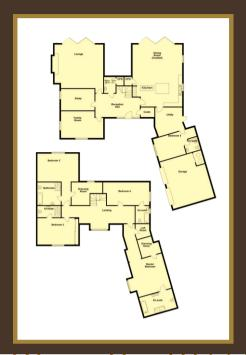


Area & Location

Considered 'the gem of central Bedfordshire,' and steeped in history, Northill Village has a rich tapestry of local traditions reminiscent of bygone eras.

As well as boasting rural charm, this stunning South Beds village is also highly well-connected. Located just 4 miles north of the Town of Biggleswade, Northill offers convenient access to the A1, A6 and the M1. Sandy Train Station is also just a stone's throw away which offers fast links to London St Pancras, Cambridge, London Luton Airport and beyond.







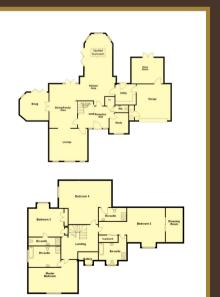
Ground Floor:

Kitchen/Diner- 9.28m x 6.48n Lounge- 5.71m x 6.76m Family Room- 5.65m x 3.52m Study- 3.93m x 2.81m Bedroom 5- 4.90m 3.08m

First Floor:

Bedroom 1– 4.68m x 6.53m Bedroom 2– 5.64m x 4.07m Bedroom 3– 4.04m x 5.64m Bedroom 4– 5.73m x 3.07m

Garage - 5.39m x 5.711





Plots 11+12

Ground Floor:

Kitchen Area- 10.76m x 4.44m Dining Area- 5.77m x 6.73m Lounge- 6.71m x 5.08m Study- 2.99m x 3.21m Snug- 4.45m x 4.63m

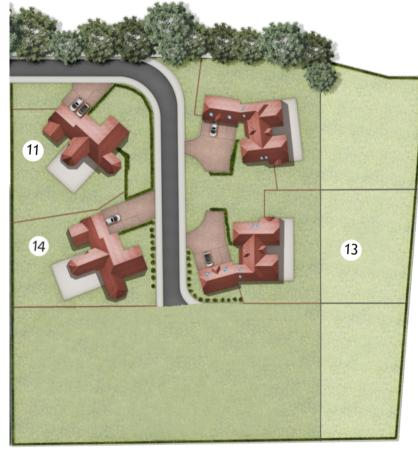
First Floor

Bedroom 1- 4.44m x 4.09m Bedroom 2- 5.13m x 3.42m Bedroom 3- 4.55m x 3.70m Bedroom 4- 3.63m x 4.45m

Garage - 5.39m x 5.71m



Site Plan



*Site Plan for identification purposes only











KITCHENS

Luxury, bespoke Kitchen design by 1909
Quartz or Granite Worktops
Premium Appliances
Wine cooler and coffee machine
Quooker 3 in 1 hot tap

BATHROOMS

Built in vanity units
Marble or stone worktops
Bath to main bathroom
Contemporary towel rails
Digital remote-control showers
Built in TV to specified bathrooms
Large demister mirror where specified

HEATING

Underfloor heating throughout Individual zones controlled via thermostats Heating by air source heat pump

FLOORING

Porcelain tiles to bathrooms & ensuites
Porcelain tiles to cloakrooms
Porcelanosa flooring to kitchens
Carpets where specified

GENERAL

LED lighting throughout
Black aluminium double glazed windows
Sliding lift and glide patio doors
Oak veneer internal doors
Solid oak stairs with glass balustrading

WARRANTY

10 year building warranty issued on completion





Contact Selling Agents:



Taylor Made New Homes
01234 302043
bedford@taylormadeproperties.co.uk
www.taylorlandandpropertygroup.co.uk