

8 Back Lane, Ickleton CB10 1SJ



## 8 Back Lane

Ickleton | Saffron Walden | CB10 1SJ

# Guide Price £325,000

- A well-proportioned, two bedroom end of terrace property
- Off road parking

Open plan kitchen / dining room

• Rear garden

First floor bathroom

• Offered with no upward chain

• Two double bedrooms

• Council Tax Band: C

#### The Property

A well-appointed two-bedroom end of terrace property located in the village of Ickleton. Benefitting from off road parking, rear garden and is offered with no upward chain.

## The Setting


Ickleton is a picturesque village, situated close to the Cambridge/Essex border. Local facilities include a shop, post office, public house, recreation ground and the magnificent church of St Mary Magdalene with its rare 12th century fresco paintings and Roman columns, which are considered to be of National importance. The historic market town of Saffron Walden is about 5 miles to the south and provides a wide range of facilities including a variety of shops, schools and restaurants. The University City of Cambridge lies about 10 miles north and is not only renowned for its academic achievements but also as an important centre of the 'high tech' research and development industry. The city provides a wide range of shopping and cultural facilities, along with an excellent choice of schools for all ages. Addenbrooke's Hospital is also easily accessible on the south-eastern side of Cambridge. London commuters are particularly well served by road or rail with services into Liverpool Street accessible from Great Chesterford Station or Audley End Station. The M11 (junction 9a - south only) is about 2 miles away.

#### The Accommodation

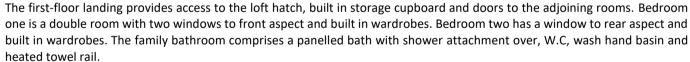
In detail the property is accessed via a porch with window to side aspect and door leading into the living room. A good size room with large window to front aspect, stairs rising to the first floor and inset gas fire. The open plan kitchen/dining room is filled with natural light from window to rear aspect and patio doors leading to the rear garden. The kitchen is fitted with a matching range of eye and base level units with worksurface over and inset sink. Integrated appliances include an oven, with electric hob and extractor fan over. There is space and plumbing for dishwasher, washing machine, fridge and freezer.











## Outside

To the front of the property is a small lawned area with flower borders and paved pathway to the front door. Off road parking is located to the rear of the property. The rear garden is mainly laid to lawn with flower borders and paved area.

## Services

All mains services are connected.

## **Local Authority**

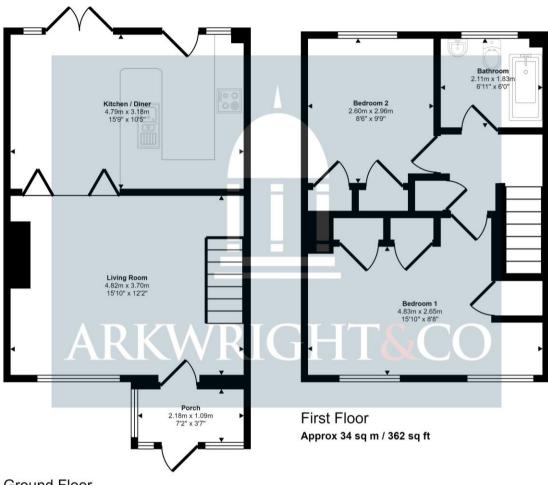
South Cambridgeshire District Council







#### Approx Gross Internal Area 70 sq m / 758 sq ft



Ground Floor
Approx 37 sq m / 396 sq ft

This floorplan is only for illustrative purposes and is not to scale. Measurements of rooms, doors, windows, and any items are approximate and no responsibility is taken for any error, omission or mis-statement. Icons of items such as bathroom suites are representations only and may not look like the real items. Made with Made Snappy 360.

