

Paddock Lodge

I Sweet Hill Drive | Norton | Bury St Edmunds | IP31 3XL



Sweet Hill Drive

Part of a small development of 5 executive high quality properties in the centre of the popular Suffolk village of Norton.

This exceptional three-bedroom executive bungalow with an integrated double garage, has been thoughtfully designed for modern living. The property boasts a luxurious master suite with an ensuite bathroom and a dedicated dressing area, along with two spacious reception rooms that provide versatile and elegant living spaces. At the heart of the home, a contemporary shaker-style kitchen seamlessly connects to a bright and inviting dining and garden room, creating a perfect space for entertaining.












Step Inside

Paddock Lodge welcomes you into a large entrance hall complete with a substantial airing cupboard and gives access to the rest of the house. The kitchen has been fitted with shaker style units and top spec integrated appliances included induction hob, conventional and combination ovens and generous fridge and freezer. The kitchen extends into an open plan dining room which in turn seamlessly flows into the garden room/conservatory. It is also adjoined by a matching utility room with spaces for washing machine and tumbledryer. Back through the hallway gives access to the main living room, which a light and airy room, complete with log burner, modern granite mantlepiece and bi-folding doors out onto the rear patio. The master bedroom is accessed through a designated dressing area and also has an en-suite bathroom and another set of patio doors, flooding the room with natural light. The family bathroom, serves the final two double bedrooms. the house has underfloor heating throughout, and is supplied by the solar panels on the south facing roof and air source heat pump.













Step Outside

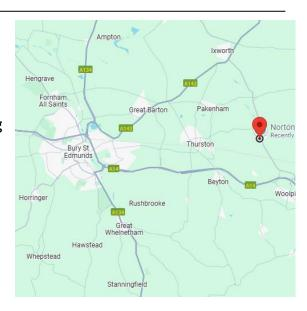
Accessed via an elegantly designed block-paved driveway, this property offers generous parking space and leads seamlessly to a spacious double garage,. Nestled at the heart of its plot, the home is perfectly positioned to maximize its stunning surroundings. To the rear, breath taking panoramic views of open fields create a serene backdrop, best appreciated from the expansive and stylish patio. This beautifully designed outdoor space is directly accessible from the master bedroom, living room, and garden room, providing a seamless blend of indoor and outdoor living.

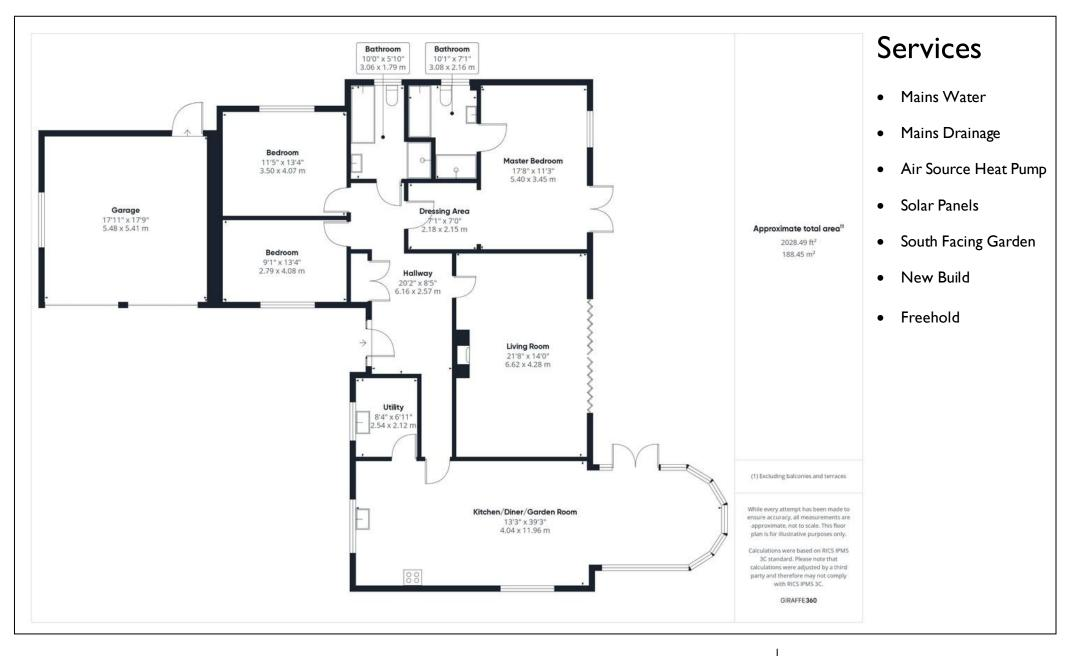




Location

The village of Norton is situated 7 miles east of the vibrant market town Bury St Edmunds. This village offers a number of amenities including a primary school, a playing field, a village pub, a local shop and a garage. Norton offers a sense of community with unique landscape of woodland and open countryside, boasting an abundance of wildlife and is perfect dog walking and cycling country.







Agents notes: All measurements are approximate and for general guidance only and whilst every attempt has been made to ensure accuracy, they must not be relied on. The fixtures, fittings and appliances referred to have not been tested and therefore no guarantee can be given that they are in working order. In ternal photographs are reproduced for general information and it must not be inferred that any item shown is included with the property. For a free valuation, contact the numbers listed on the brochure. Copyright © 2023 Fine & Country Ltd. Registered in England and Wales. Company Registered Address:- Chiltern House, 36 High Street, Brandon, IP27 OAQ.



