


Newburn Riverside

**COMING SOON** 

Office Space

**Available from** 38.55 sq m (415 sq ft) to 407.36 sq m (4,385 sq ft)



# A modern Business Park uniquely located on the banks of the River Tyne.

The Curve is undergoing a comprehensive refurbishment that will boast an impressive refurbished reception with full height glazed atrium which has been designed with workplace wellbeing at its core.

Main features within the building include inspiring communal spaces, natural light in abundance and unique top floor suite with extensive allocated outdoor space.

# 

# **Specification**

- + Communal breakout within the atrium to include informal seating areas and coffee/tea bar
- + Office suites include LED lighting, raised access floors and air conditioning system
- + WC and shower facilities
- + Cycle friendly location with outdoor bike rack
- + Access to communal green space within Newburn Riverside
- + C Level Energy Performance Certificate
- + Good car parking ratio
- + Easy in/Easy Out agreements for small suites
- + 1Gb High Speed data connection with Building wide IT infrastructure by Fuse Media
- + 2 x 8 person passenger lifts

Occupiers include:

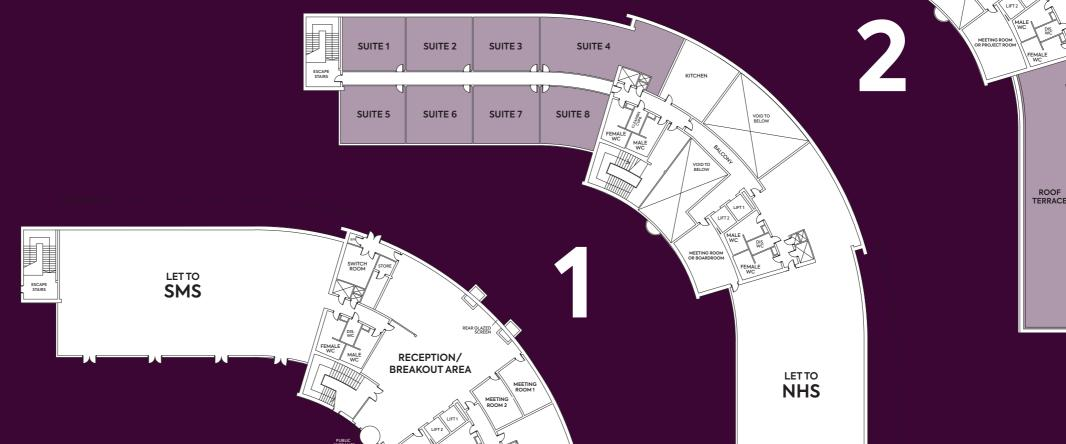








Newburn Riverside



NHS

EQUE 2

SUITE 11

SUITE 12

## Accommodation

The following suites are available:

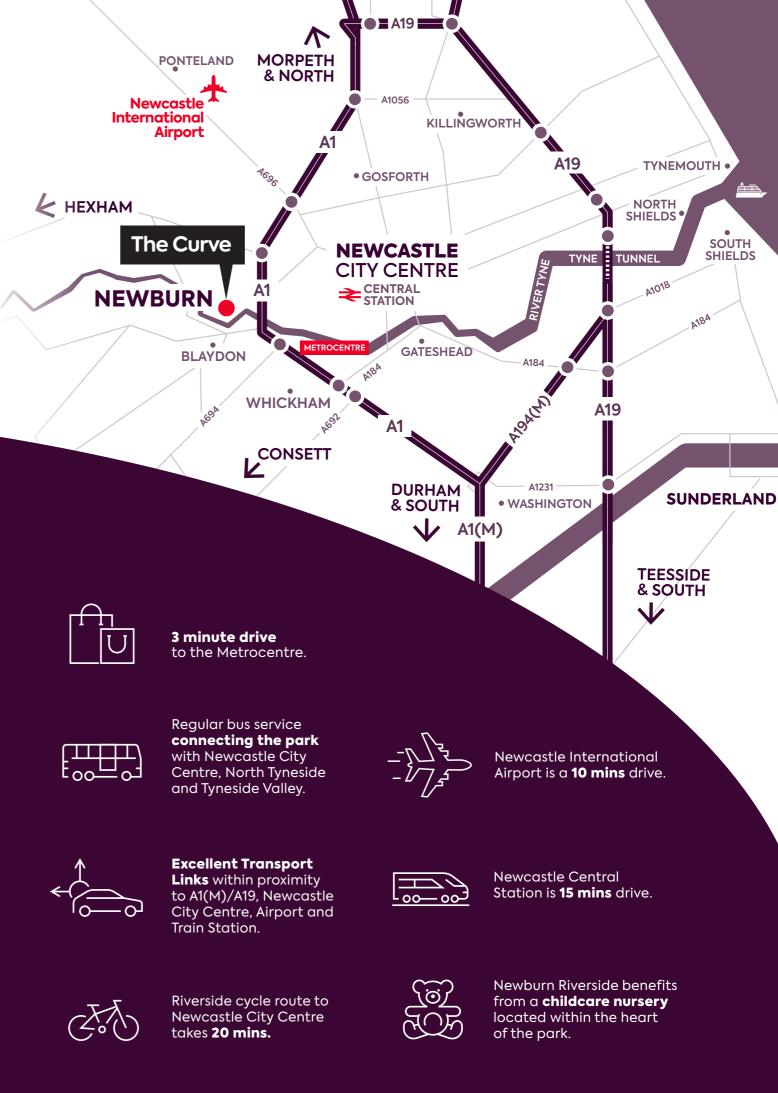
FLOOR	SUITE	SQ M	SQ FT
SECOND	12	261.71	2,817
SECOND	11	145.67	1,568
FIRST	3 - 10	38.60 - 45.22	415 - 487
GROUND	Reception / Meeting & Breakout Areas		

**The Curve** is located within Newburn Riverside, a modern business park uniquely located on the banks of the River Tyne and only 15mins from Newcastle City Centre.











# Curve

Newburn Riverside

### **Lease Terms**

The available office space is available by way of full repairing and insuring lease, for a term to be agreed.

The smaller office suites on the first floor wes are available on all inclusive flexible basis.

### Rent

Upon application.

### Service Charge

A service charge is payable in relation to the upkeep of the communal areas and structure of the building.

### EPC

The building has an energy performance rating of C-73.

### Rateable Value

Rates payable for the offices suites are in the order of £5.50psf. Interested parties should make their own enquiries with the local rating authority.

Qualifying Businesses will be entitled to 100% rates relief on the small suites. Interested parties are advised to make their own enquiries with the local authority.

### VAT

All rents, premiums and purchase prices quoted are exclusive of VAT.

### **Legal Costs**

Each party to be responsible for their own legal costs incurred in this transaction.



Newburn Riverside

For further information regarding office availability please contact:

### **Jessica Ross**

T: 07702 528 881 E: jessicaross@naylorsgavinblack.co.uk



NAYLORS GAVIN BLACK LLP trading as NAYLORS GAVIN BLACK for themselves and for the vendors and lessors of the property give notice that: (1) these particulars are set out as a general outline only for the guidance of intending purchasers or lessees and do not constitute, nor constitute part of any offer or contract. (ii) All descriptions, reference to condition and necessary permissions for use and occupation and other details are given in good faith and are believed to be correct but without responsibility on the part of Naylors Gavin Black LLP or their clients. Any intending purchasers or tenants should not rely on them as statements or representation of fact but must satisfy themselves by inspection or otherwise as to the correctness of each of them. (iii) No person, either principals or employee, at NAYLORS GAVIN BLACK LLP has any authority to make or give any representation or warrantly in relation to this property. (iv) Any reference to plant, machinery, equipment, services, fixtures or fittings shall not imply that such items are fit for their purpose or in working order. April 2022