

Linzee Road, N8

£1,350,000

Freehold













Linzee Road, N8

Set between the parks of Alexandra and Priory is this beautifully presented, four-bedroom, family home offering a wonderful living space and west facing rear garden. Further comprising through reception onto kitchen/diner, two bathrooms and ground floor guest cloakroom. Benefitting from utility area and ample under eaves storage. We highly recommend an early viewing.


EPC Rating: D Current: 62 Potential: 77

£1,350,000

Freehold

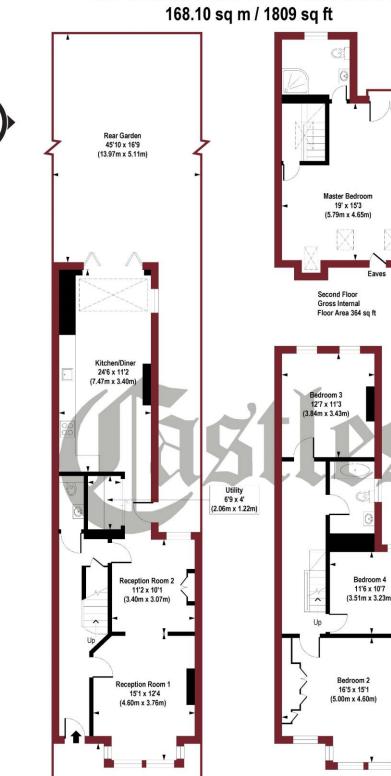


020 8348 5515 crouchend@castles.london

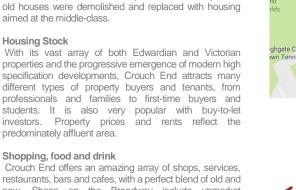








APPROXIMATE GROSS INTERNAL AREA



restaurants, bars and cafes, with a perfect blend of old and new. Shops on the Broadway include upmarket restaurants and supermarkets, such as the recently opened Waitrose, as well as numerous cafes and bars spilling out onto the pavements. There is also a longstanding baker, Dunn's, as well as two butchers, a fishmonger and a greengrocer. Whether one is looking for traditional English grub or somewhere that serves something a little more exotic, there is no shortage of gastropubs, elegant restaurants, wine bars and pubs to suit all tastes

Recreational Grounds & Amenities

An overview of Crouch End

History

Housing Stock

Situated in a valley, Crouch End is overlooked by nearby

Muswell Hill, Highgate and Alexandra Palace. The leafy

and hilly surroundings enhance the village feel. A vast array of character period properties are progressively being combined with modern high specification developments. With its diverse independent retailers and high street stores accompanied with good schools and parks this bohemian and vibrant location ensures Crouch End remains a desirable place to reside. Packed with lots to see and do with great feeling of community spirit. The area is dominated by a vibrant 'Village' with the landmark Clock tower at the centre of attraction with a fine range of independent retailers, coffee shops, bars and restaurants,

while there is a distinct open feel to the area, owing to a large number of green spaces including Parkland walk.

Once a medieval route from London to the north of

England, Crouch End, which was governed as part of

Hornsey, was a mainly wooded area containing farms and

villas, including Crouch Hall, built in the 17th century at the

intersection of what came to be known as Crouch End. The area changed rapidly in the late 18th century from a largely rural area to a prosperous middle-class suburb, due to a sharp rise in professionals, including clerical workers moving to the area looking to commute into the city, thanks

to the development of the railway in the area. Many of the

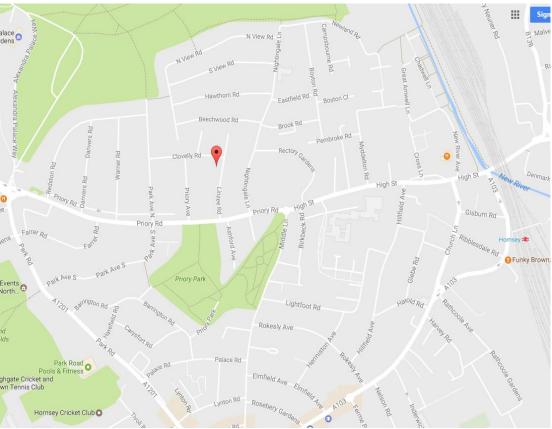
There are plenty of open green spaces in and around Crouch End, including Highgate Woods to the west, with Queen's Wood adjacent. Additionally, Alexandra Park is to the north of Crouch End, with Finsbury Park to the south. These two parks are connected by 'The Parkland Walk', a former railway line. Other parks in the area include Stationers Park and Priory Park. In addition there a number of fitness centres, Tennis & Cricket clubs and Park Road swimming pool.

Emergency services

Crouch End is considered a safe neighbourhood. It is served by Highgate Police Station on Archway Road and Muswell Hill Police Station on Fortis Green. Hornsey Fire Station is located in Priory Road. There are a number of GP & Dental practices including The Christchurch Hall Surgery, Allenson House Medical Centre and The Beaumont Practice. The nearest hospital is The Whittington & University College Hospital.

Transportation

There are plenty of transport options in and around Crouch End. The nearest Tube and train stations are Highgate (Northern Line, Zone 3), Finsbury Park (Overground, Piccadilly & Victoria, Zone 2), Crouch Hill (Overground, Zone 3), Hornsey (Overground, Zone 3), Haringey (Overground, Zone 3) and Archway (Northern Line, Zone 2/3).Buses and night buses, including the 41, 91, 210, W3, W5, W7, N41 and N91, provide a good service to other parts of London.



stles

12 Topsfield Parade, Crouch End London N8 8PR 020 8348 5515 crouchend@castles.london www.castles.london

All details including floorplans are for representation purposes only and do not constitute a contract or warranty. Whilst every effort is made to ensure accuracy of descriptions and measurements, no responsibility is taken for errors, omissions and misstatements.

rightmove find your happy



THIS PLAN IS FOR ILLUSTRATION ONLY AND MAY NOT BE REPRESENTATIVE OF THE PROPERTY

Front Garder

16'8 x 14'2

(5.08m x 4.32m)

Ground Floor

Gross Interna

Floor Area 782 sg ft

First Floor

Gross Interna

Floor Area 663 sq ft









